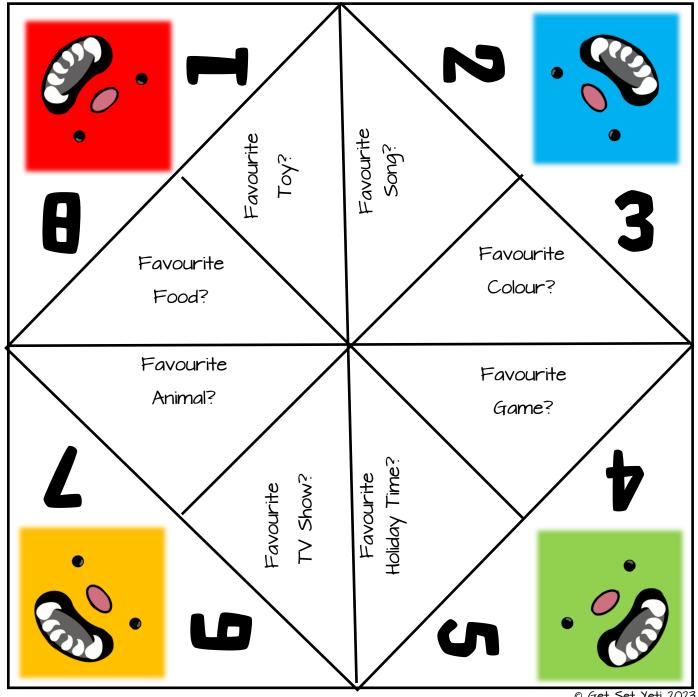
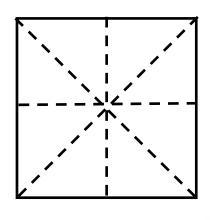
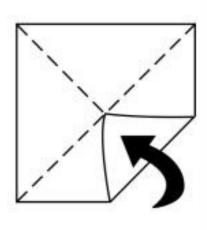


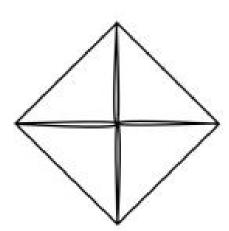
Use this 'Why?' Teller to find out about your classmates. Remember to ask 'WHY?' when they give their answer to find out more.



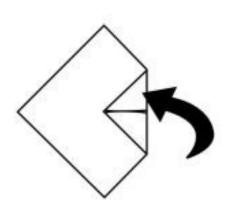


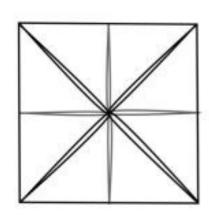
- Fold your WHY TELLER in half from top to bottom and then from side to side to set creases.
- 2. Fold in half corner to corner on both sides to set diagonal creases.



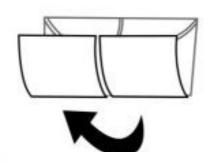


3. With the printed side down, fold all four corners into the centre.

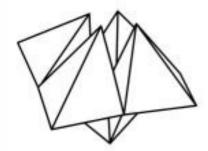




 Turn your square upside down and repeat as shown in diagram.



5. Fold square in half along the middle and pull out corners and work them into the shape below.



- 6. Ask someone to choose a colour, then a number, then ask the question hidden underneath...
- 7. Find out more information by asking WHY their answer is their favourite thing.